# wells&more than expected.

wells&more
exceptional
workspace &
unrivalled
amenities &
remarkable
connections &
so much more.



Melsamore welcoming o4 flexible connected20 to explore 22 active<sub>28</sub> considered31


Welsamore than just a reception; a stunning ground floor & a business lounge & communal breakout spaces & more.

## ground floor

a more sophisticated welcome experience for your clients and talent.

Our ground floor lobby has been designed by Conran and Partners to provide a welcome experience suited to today's agile business.

- an informal concierge reception
- a self service coffee bar
- communal breakout spaces and presentation area for all customers
- a business lounge and flexible event space.





informal concierge reception

# & versatile work areas & adaptable event spaces.

event space







agile workspaces

sophisticated lobby

& agile working zones to allow you to break away from your desk.



## outdoor courtyard

unique outdoor mural by matt dosa



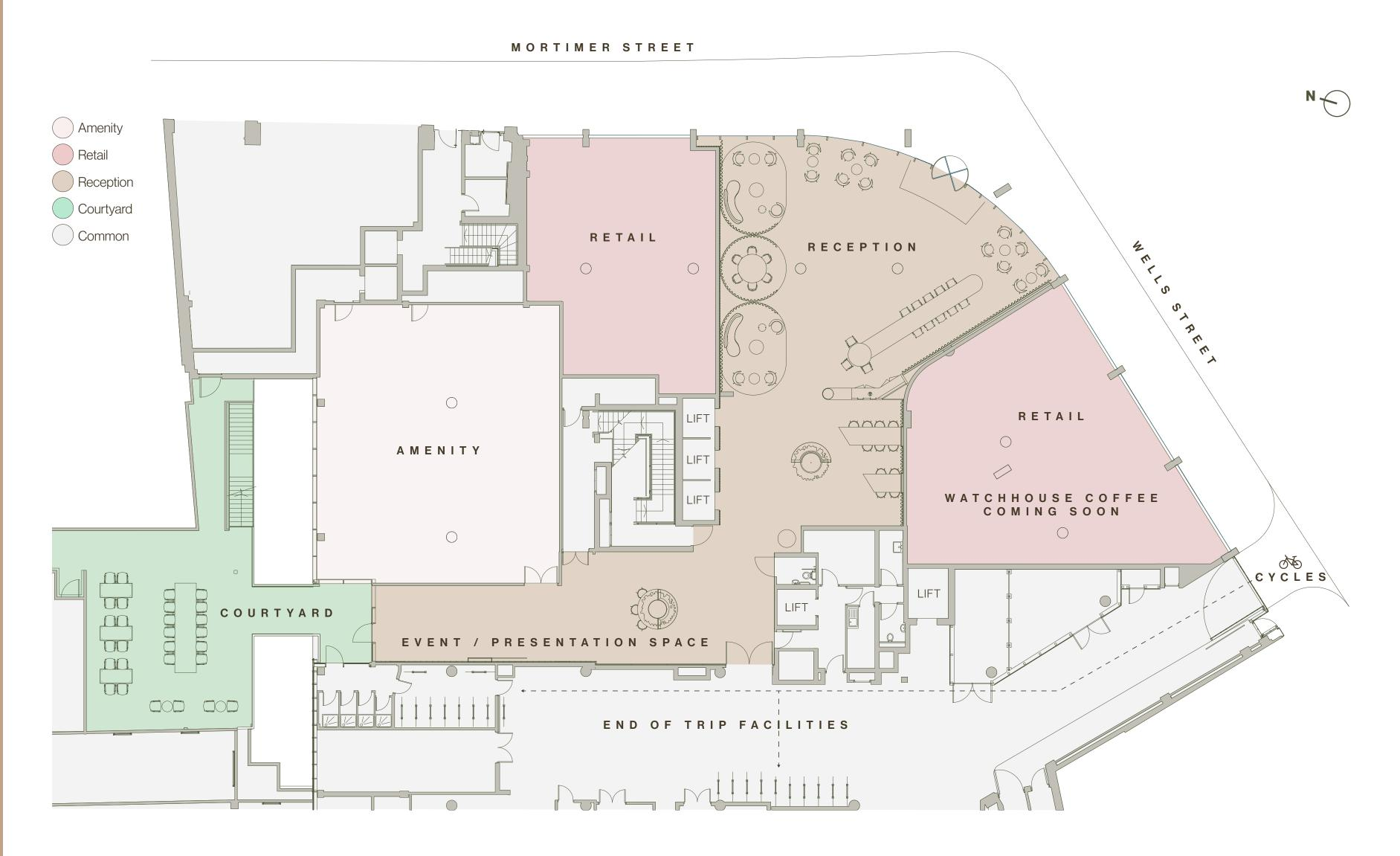


courtyard with retractable covering

enjoy a 2,000 sq ft multi-functional courtyard & retractable covering for year-round use & a feature green wall.

ground floor & reception & business lounge & courtyard & event space & end of trip.





# wells&more ways to make your workspace your own.

## ready to fit

step into a brandnew space that's ready for you to design, build and manage, just how you want it.

## levels 1 & 2 11,000 to 28,000 sq ft





# ready to fit available space

Ready to fit offers you the opportunity to tailor your workspace according to your brand, culture and ways of working – helping to attract and retain talent.

## part level 1 west 11,245 sq ft 1,044 sq m

available space ATRIUM LIFT LIFT LIFT ATRIUM 14m 15m 35m 

# level 2

16,832 sq ft

1,563 sq m N ATRIUM LIFT LIFT LIFT ATRIUM 14m 15m 35m 

# creative space plan

level 2 16,832 sq ft 1,563 sq m

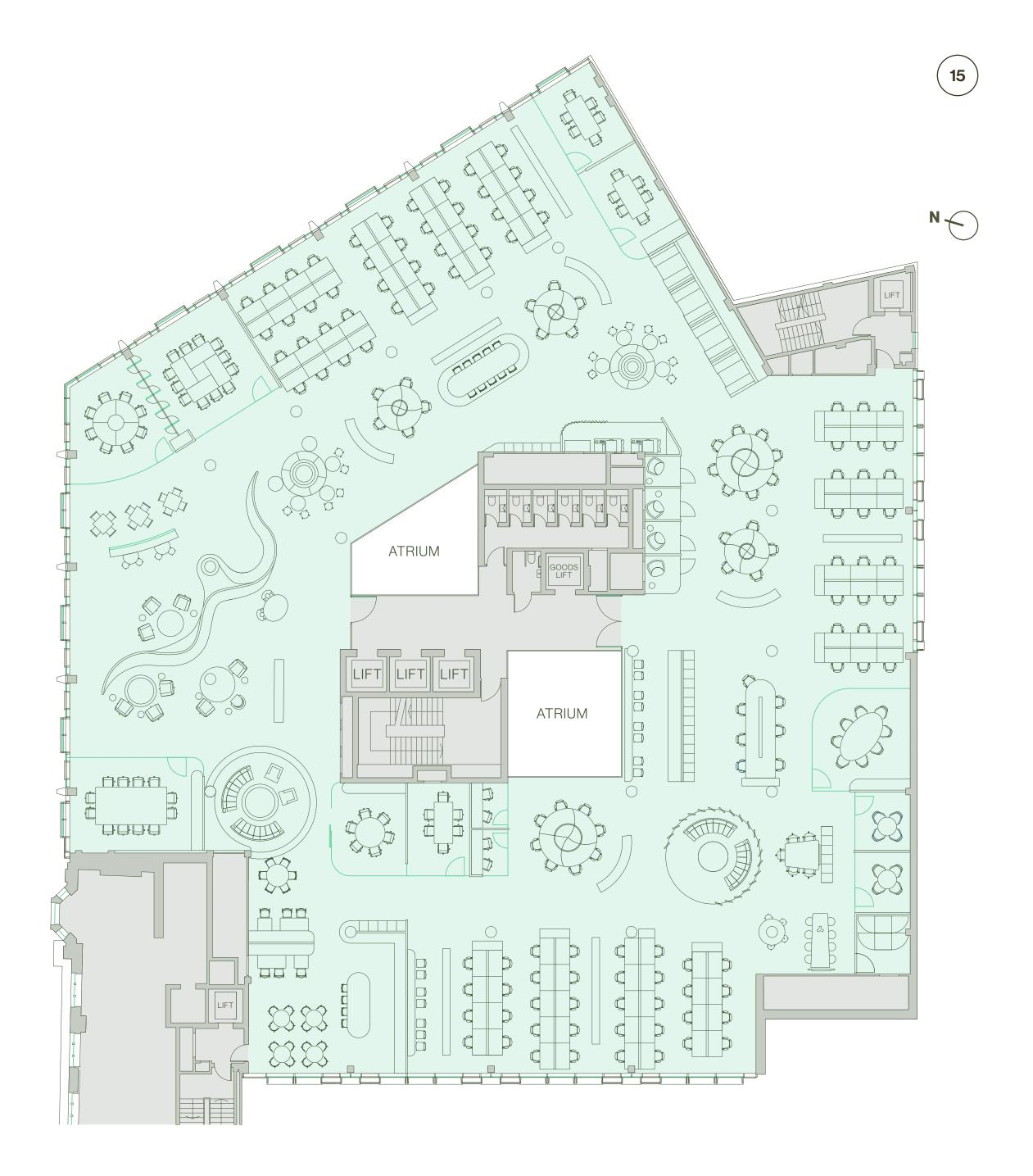
#### total workstations = 157

127 x open plan desks 30 x alternative workstations

#### density

1:10 sq m

- 2 x 12 person meeting rooms
- 2 x 8 person meeting rooms
- 4 x 6 person meeting rooms
- 2 x 4 person meeting rooms
- 2 x training rooms
- 2 x informal meeting areas
- 4 x phone booths
- hub / kitchenette
- comms room



# corporate space plan

level 2 16,832 sq ft 1,563 sq m

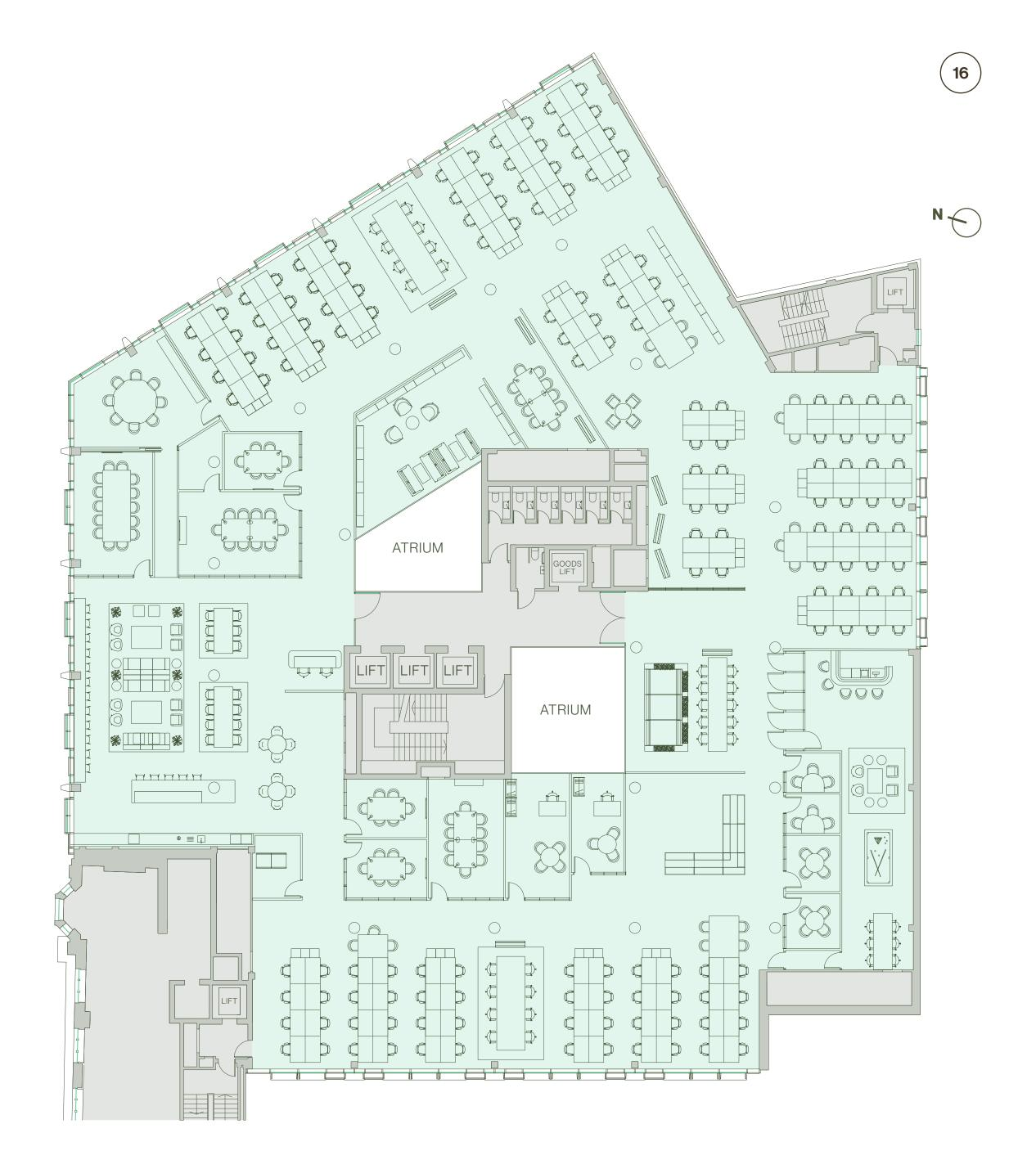
#### total workstations = 182

2 x cellular offices 152 x open plan desks 28 x alternative workstations

#### density

1:8.5 sq m

- 1 x 14 person meeting room
- 2 x 10 person meeting rooms
- 1 x 8 person meeting room
- 3 x 6 person meeting rooms
- 4 x focus rooms
- 4 x phone booths
- hub / kitchenette
- speakeasy
- comms room



# part level 1 east 5,482 sq ft /509 sq m

designed, crafted and fitted by us, all you need to do is move in!



Say hello to a furnished workspace that's exclusively yours. Thoughtfully considered design, executed to the highest standards with beautiful furniture and plenty of space for task-based activities.



## fitted space plan

part level 1 east 5,482 sq ft

#### total workstations = 64

56 x fixed desk positions 8 x quiet working zones

#### density

1:8 sq m

- 1 x 8 person meeting room
- 1 x 6 person meeting room
- 2 x 5 person meeting rooms
- 2 x 2 person meeting rooms
- 2 x collaboration areas
- 4 x open booths
- 2 x phone booths
- teapoint / kitchen
- comms room





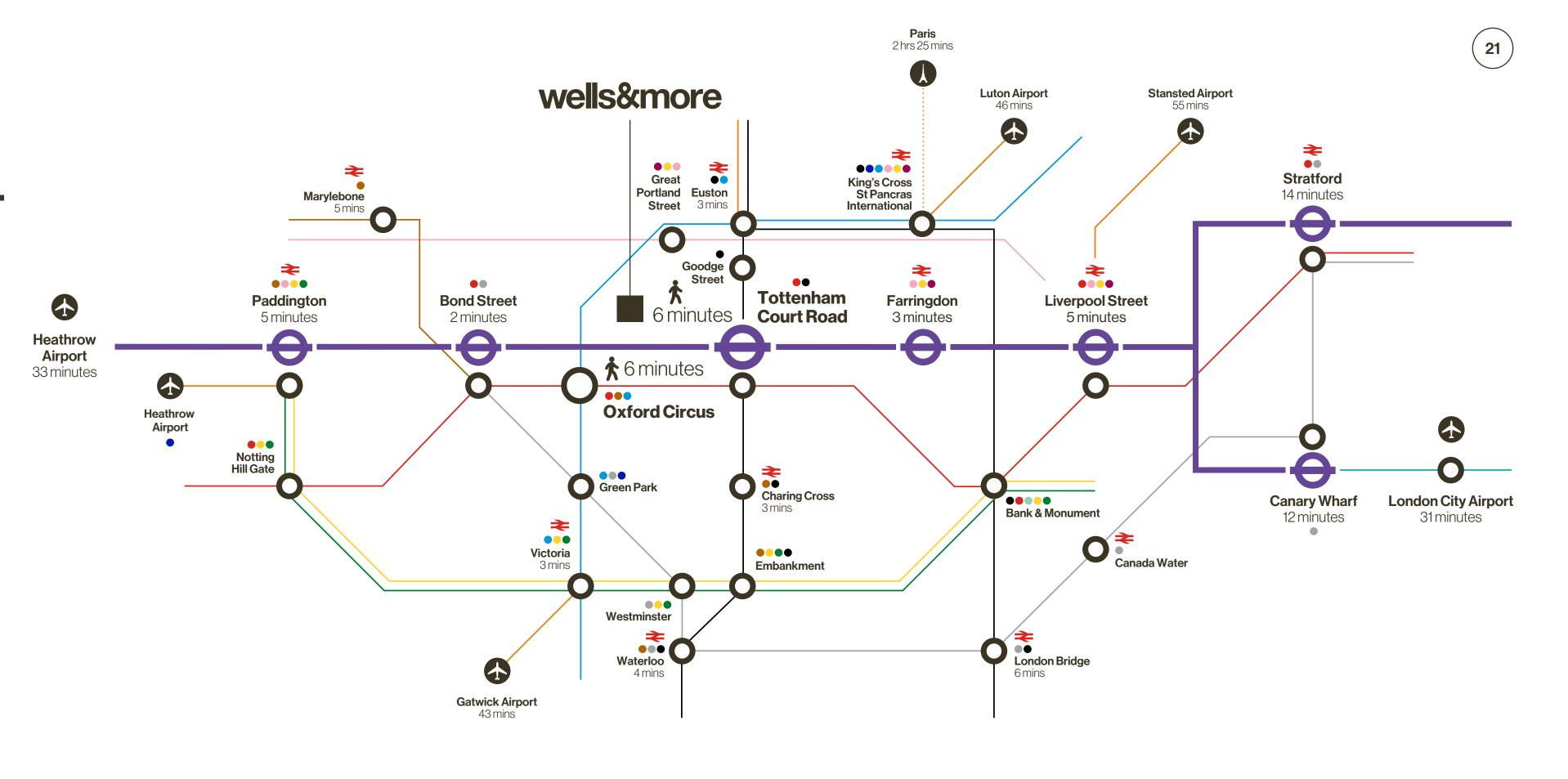
# welsamore

tube lines & stations to get you where you need to be & all within a few minutes' walk.

### connections

five stations & nine tube lines close by.

bakerloo central circle elizabeth hammersmith & city jubilee metropolitan northern victoria



#### Walking times to stations

# Stations →minutesTottenham Court Road6Oxford Circus6Great Portland Street8Bond Street10Goodge Street10

#### Travel times to major rail hubs\*

Rail 놭	minutes
Charing Cross	3
uston	3
ictoria //	3
Vaterloo	4
<i>l</i> arylebone	5
ondon Bridge	6

#### Rail times to airports\*

Airports &	minutes
London City	31
London Heathrow	33
London Gatwick	43
London Luton	46
London Stansted	55

<sup>\*</sup>Travel times taken from Transport for London's Journey Planner. All times are approximate and based on travel from Tottenham Court Road or Oxford Circus.

Melsamore cute cafés & hip hotels & boutique shops & this is all on your doorstep.



## & dining

- 1. circolo popolare
- 2. riding house café
- 3. mortimer house kitchen
- 4. faros







- 5. ahi poké6. the oxford market
- 7. the salad project











# & beer & cocktails

- 1. charlotte street hotel
- 2. mr fogg's
- 3. the fitzroy tavern













4. joe & the juice

6. kiss the hippo7. kaffeine

5. greyhound café










- 1. fitzrovia streets
- 2. warren mews
- 3. rathbone square entrance















- 4. rathbone square
- 5. cavendish square
- 6. soho square
- 7. crabtree fields

### local area

## coffee & grab & go & dining & pubs & bars all around you.

#### coffee

- 1. watchhouse
- 2. harris + hoole
- 3. kaffeine
- 4. archetype
- 5. scandinavian kitchen
- 6. kiss the hippo
- 7. attendant
- 8. fabrique
- 9. lantana
- 10. omotesando
- 11. lavelle
- 12. blank street coffee
- 13. el&n
- 14. italian bear chocolate
- 15. store street espresso

#### grab & go

- 1. the salad project
- 2. honest burgers

#### dining

5. carmel

6. meraki

8. copita

9. salt yard

12. portland

15. six by nico

18. circolo popolare

16. carousel

13. noizé

14. roka

17. lima

2. mortimer house kitchen

3. nineteen-o-five

7. berners tavern

10. the mandrake

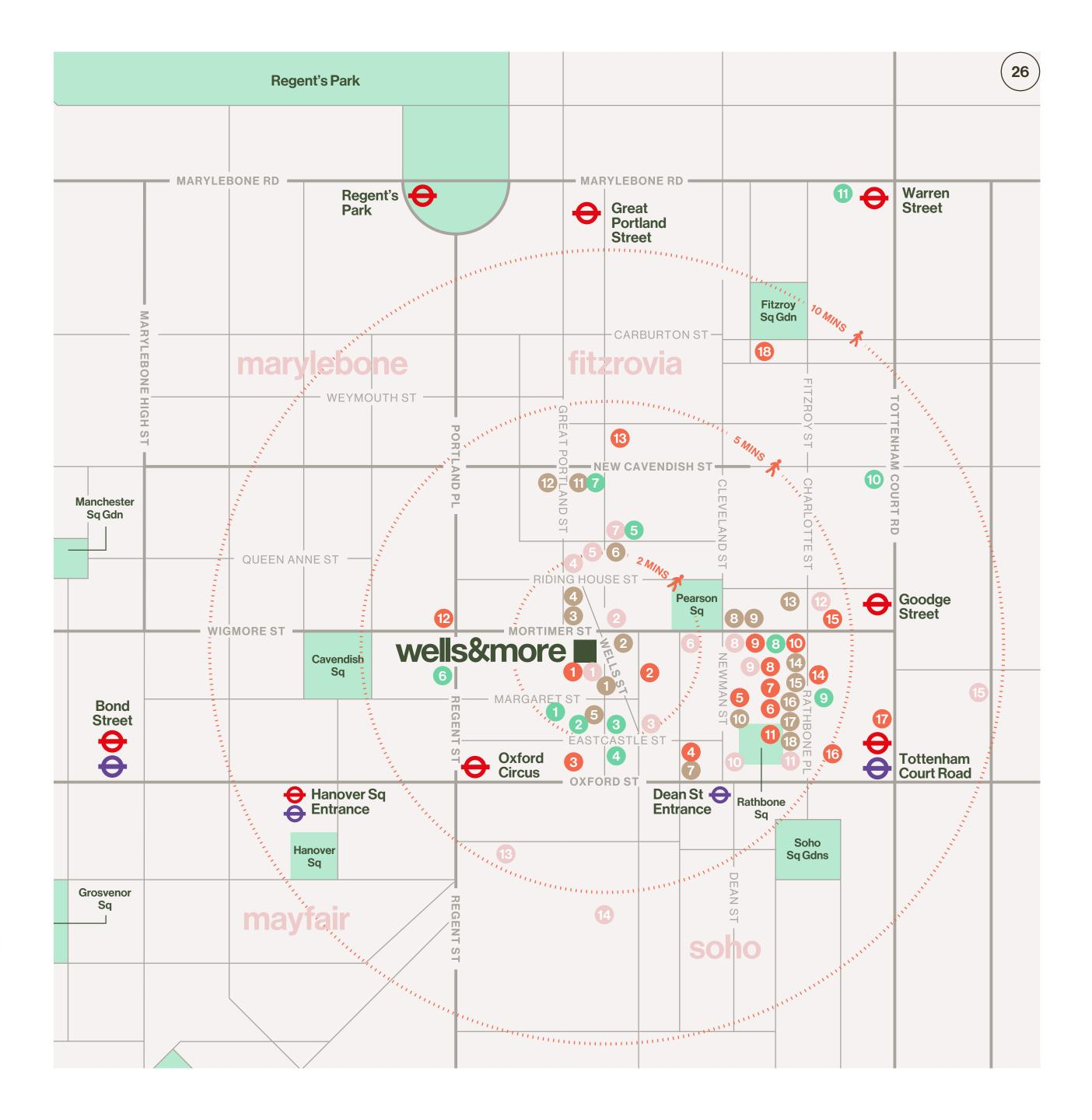
11. sushi atelier

4. riding house café

- 1. rovi
- 3. itsu
- 4. ole & steen
- 5. kin cafe
- 6. atis
- 7. maui poke
- 8. al dente
- 9. ahi poke
- 10. b bagel
- 11. miel bakery

#### pubs & bars

- 1. the social
- 2. sanderson hotel
- 3. the cocktail club
- 4. punch room
- 5. waeska bar
- 6. the newman arms
- 7. vagabond
- 8. shochu lounge
- 9. mr fogg's
- 10. the queen charlotte
- 11. bourne & hollingsworth
- 12. artesian
- 13. the lucky pig cocktail bar
- 14. the fitzroy tavern
- 15. reverend j w simpson
- 16. murder inc. cocktails
- 17. hakkasan
- 18. lore of the land



## neighbours

bbc & boston consulting group & brown forman & estée lauder & fremantle media & freud communications & gamesys group & gleeds & lionsgate films & make architects & netflix & next 15 group & revcap & synova.

# welcome to a unique mix of retail, commerce, cuisine & creativity.

"Fitzrovia is perfect for us and our staff. It's a central location with everything we need on our doorstep; the creativity and buzz of the district has been a real stimulus to our business.

Our staff enjoy the breadth and range of amenities and transport connections on offer in the local area. GPE manages our building which ensures a great level of service. Our advice to new occupiers? Get in quick!"

Michelle Aitcheson SVP & Head of Human Resources, Lionsgate UK "We've been in Fitzrovia since 2004. It's highly unlikely we'll ever leave...Fitzrovia has a natural buzz – fantastic shops, cafés, restaurants and an eclectic mix of independent and chain stores. It's well connected; its proximity to Regent's Park gives us breathing space. The Make team never fails to be inspired. It's unique in London."

**Ken Shuttleworth,**Founding Partner,
Make

"We chose Fitzrovia as it's a fantastic location – it's well connected making it easy for people to commute in. The choice of cafés, bars and restaurants is incredible and we have the convenience of having one of London's best shopping destinations just round the corner. The location helps attract and retain talent too."


**Grace Bentley,**HR Manager,
Northzone




Wells&more cycle spaces & showers & gyms & all you could need to stay active. high quality end of trip facilities for active commuters.

a dedicated wells street cycle entrance & 38 secure cycle spaces & 104 lockers.



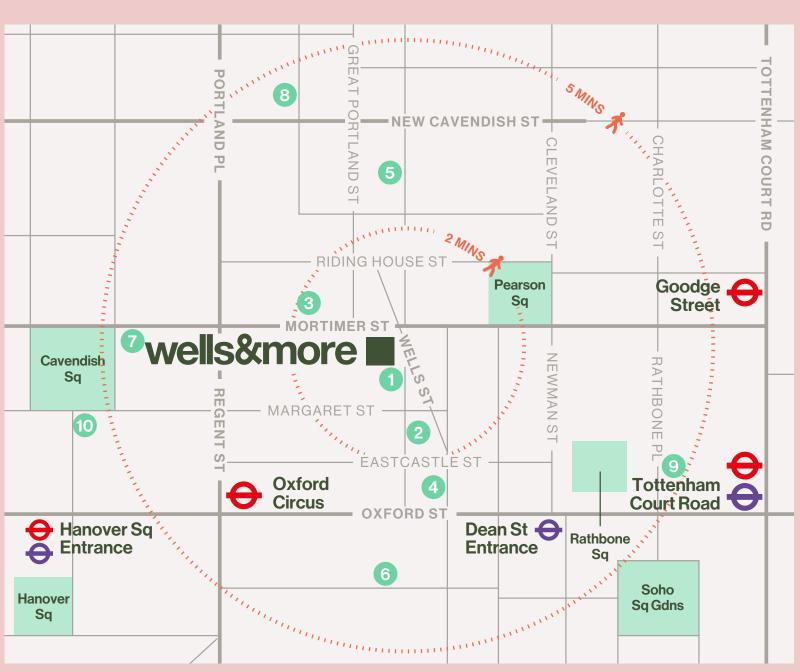




- 1. high quality end of trip facilities
- 2. 1rebel
- 3. psycle
- 4. f45 training5. santander docking station one minute away









# & gyms

#### key

- 1. f45
- 2. rowbots
- 3. psycle
- 4. the gym group5. ten health & fitness
- 6. fitness first
- 7. barrecore
- 8. puregym
- 9. fitness lab
- 10. 1rebel



# customer focused & a proven track record & a great choice of spaces.

Our Net Promoter Score\* is +25.0\*\*. This significantly outperforms the industry average of +6.8.

\*Net Promoter Score is the willingness of our occupiers to recommend GPE – scores are between a minimum of -100 and a maximum of +100.

\*\*2023/24 NPS score.

# life with gpe

At GPE, we live by our four core values to make sure that we deliver sustainable nurturing spaces for your business to thrive.



- 1. 200 Grays Inn Road
- 2. 16 Dufour's Place
- 3. The Hickman





#### **Greater choice**

Our customers and their desire for choice drive every decision we make at GPE. From where our properties are located to how they are managed. We unlock the potential for thriving, sustainable communities to experience great choice in London's most exceptional places.

#### **Driving innovation**

We embrace change and champion technology to drive performance, environmental efficiency and create more healthy and sustainable communities. Enjoy contactless access with sesame, our workplace app, plus other features depending on your needs.

#### **Trusted Partners**

We believe in the power of people and partnerships to create exceptional, climate-conscious places that deliver for our customers. Our efforts allow our customers to make more of every day, so they can focus on their business while we get on with the rest.

#### **Future London**

Seamlessly managed, tech-savvy buildings with memorable welcome experiences, plenty of space for agile working and designed with London's future in mind. We are building a sustainable legacy for this great city and committing to London's future, creating space for a thriving economy with positive social impact at the very heart of it.



# summary specification: draft technical summary.

#### 1 Occupancy

#### **Air Conditioning**

- Fresh Air Provision: 12l/s per person
  @ 10m² / person.
- Cooling Provision: 10m² / person with an additional 10W/m² available via chilled water circuits for future tenant enhancements.

#### Lifts

- Capacity is provided via 3 x 1,000kg / 13-person passenger lifts located in the central atrium.
- Good's lift capacity: 13 persons / 1,000kg.

#### **Toilet Provisions (building wide)**

- Toilets are accessed via communal lift cores on each level.
- The provision across the whole building at an occupancy of 10m<sup>2</sup> / person inclusive of accessible WCs.

#### Means of Escape

- Level 1 and Level 2: 6.25m / person.
- Further details are set out in the fire strategy review by Fire Engineers JGA Jensen Hughes dated March 2021, available upon request.

#### 2 Air Conditioning

#### **Draft Specification**

- Return perimeter heating, chilled water pipework and displacement systems for open plan configuration.
- Perimeter heating consists of trench heaters,
   LPHW pipework and 2-port motorised valves serving each zone (4 zones).
- Air displacement systems comprise supply air ductwork extending out from each core and aluminium floor swirl diffusers within the raised access floor.

#### **Control of Displacement System**

- All air ventilation system that provides cooling and ventilation is served by four air handling units at roof level.
- These feed dedicated supply and return air ductwork within each core riser.
- The supply air is discharged into the pressurised floor plenum and exits via adjustable swirl diffusers.
- The distribution of air from each air handling unit is split by floor void barriers.
- Space heating is via a perimeter heating system, fed from flow and return LPHW pipework distributed in the floor void to each trench heater.

#### **Design Criteria**

- Internal Winter Condition: 20°C +/- 2°C.
- Internal Summer Condition: 24°C +/- 2°C.

#### **System Hours of Operation (core hours)**

— 7am to 7pm Monday to Friday exc. bank holidays.

#### Control (BMS)

- The building wide Heating Cooling + Ventilation system is controlled by a central BMS (Trend IQ Vision System) with head end located within the Landlord's Area.
- This regulates the thermal comfort levels on each floor automatically, responding to changes in outside ambient and on floor temperatures.
- A single space temperature sensor is provided to each zone of perimeter heating.
- The Trench heater branch valves are modulated via a PI control loop from the BMS to maintain the space temperature set point.
- The perimeter LPHW valves are enabled when the temperature drops below the designated floor area temperature set point and also in an Optimizer Heating Boost condition, Frost condition and during a Valve Exercise routine.

#### 3 Electrical

#### Small Power rate per m<sup>2</sup>

- Small Power (BCO) 2019 is 20W/m<sup>2</sup>.
- Lighting (BCO) 2019 is 8W/m<sup>2</sup>.
- Spare capacity on the floor is 5W/m² small power and 7W/m² lighting.

#### Mechanical Services rate per m<sup>2</sup>

— BCO 2019 is 5W/m<sup>2</sup>.

## ready to fit

## summary specification: draft technical summary



#### 4 Lighting

- Lighting to the open plan office floor comprises LED 45 Lichtkanal recessed fittings supplied by Fagerhult.
- Lighting control is using the Fagerhult "Organic Response Technologies" system with each linear run incorporating a control node which houses motion, infra-red, and BLE sensor.
- Lux Level are 300-500 lux at desk level.
   Emergency lighting when operated will provide 0.5 lux.

#### 5 Finishes

#### Office

- Perimeter walls: painted plaster white RAL 9003.
- Ceilings: painted plaster white RAL 9003.
- Perimeter includes full height glazing with blinds to the building exterior.

#### 6 Structural Grid

— The building is set out principally on a 7.5m x 7.5m and 7.5m x 6m grid.

#### 7 Floor Loading

- Typical floor loading is 5 kN/m² (4.0+1.0 partitions) live load.
- Superimposed dead 1.0 kN/m² (raised floor and services).

#### 8 Floor & Ceilings

- Floor to ceiling height is 2,835mm.
- Existing raised floor has an overall build-up of 445mm, tile thickness is 35mm, Service void is 415mm.

#### 9 Passenger Lifts

#### Lift speeds

-1.6m/s.

#### **Finishes**

- Metalwork PPC RAL 9005 30% gloss.
- Walnut fluted panel.
- Silver mirror panel safety backed
- Port 4 destination control.

#### 10 Sustainability

- Ska Gold Certification.
- EPC Rating B.

#### 11 Building Security

The on-site team at Wells & More (45 Mortimer Street) includes:

- Occupier Services Manager and FM resource (cleaning / maintenance);
- Reception service during core office hours; and
- 24-hour security.

#### 12 Other Information

#### No. of cycle spaces

- Two tier rack spaces: 30.
- U shaped stands: 8.

#### No. of lockers

- Service yard: 42.
- Male area: 30.
- Female area: 32.

#### No. of showers Male and Female

- Male area: 3.
- Female area: 5.

# for more information please contact one of the team:



Brian Allen

07972 000 215 bmallen@savills.com

Andrew Wedderspoon
07807 999 363
awedderspoon@savills.com

EDWARD CHARLES & PARTNERS W 1 CHARTERED SURVEYORS

**Jamie Shuttle** 

07788 414 332 jshuttle@edwardcharles.co.uk

**Craig Norton** 

07818 424 764 cnorton@edwardcharles.co.uk

**Sean Cunningham** 

07827 985 858 scunningham@edwardcharles.co.uk

Owned and managed by



**Richard Carson** 

07436 030 120 richard.carson@gpe.co.uk

## wellsandmore.com

Agent disclaimer: Important Notice: Savills/Edward Charles and their clients give notice that: 1. They are not authorised to make or give any representations or warranties in relation to the property either here or elsewhere, either on their own behalf or on behalf of their client or otherwise. They assume no responsibility for any statement that may be made in these particulars. These particulars do not form part of any offer or contract and must not be relied upon as statements or representations of fact. 2. Any areas, measurements or distances are approximate. The text, photographs, CGIs and plans are for guidance only and are not necessarily comprehensive. It should not be assumed that the property has all necessary planning, building regulation or other consents and Savills, Edward Charles have not tested any services, equipment or facilities. All computer-generated images (CGIs) and photography images are indicative only.